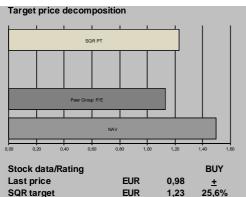


Scherzer&Co.AG

Investment Management



	NAV		
0,00 0,20 0,40 0,60	0,80	1,00 1,20	1,40 1,60
Stock data/Rating			BUY
Last price	EUR	0,98	<u>+</u>
SQR target	EUR	1,23	25,6%
Consensus target	EUR	-	
52 week high/low	EUR	1,35	0,93
All-time high/low	EUR	1,80	0,56
Performance	-1month	-3months	ytd
%	-4,0%	-22,9%	-19,0%
Current market cap	EUR	27	m
Shares out (average)		27	m
Free float		100,00	%
P&L (EUR 000's)	2010	2011e	2012e
Revenues	4.900	- 3.597	5.375
Op expenses	- 870	- 833	- 855
Loan loss charges			
Pre-tax profit	4.030	- 4.430	4.520
Pre-tax RoE	12,8%	-14,0%	12,8%
EPS	0,14	- 0,14	0,14
Payout ratio	0%	0%	0%
BS (EURm)	2010	2011e	2012e
Total assets	49,3	45,3	47,0
Cash	0,1	0,1	0,1
Trading assets	28,0	26,0	27,1
Financial assets	20,55	18,50	19,23
Due to banks	15,5	7,5	12,9
Goodwill/Intangibles	-	-	-
Equity	29,6	33,5	37,4
Valuation	2010	2011e	2012e
P/Book	0,80	0,90	0,80
P/Tangible Book	0,80	0,90	0,80
P/E (rep.)	6,78	-7,08	6,94
P/E (adj.)	6,78	-7,08	6,94
P/E at SQR target	8,52	-8,89	8,71
Pre-tax RoE	12,8%	-14,0%	12,8%
Net RoE	11,8%	-12,7%	11,5%
Loan/deposit ratio	-	-	-
Cost income ratio	18%	-23%	16%
NPL ratio	-	-	-
Market data			
Bollinger up/low	EUR	1,03	0,97
MAV 100/200 days	EUR	1,18	1,22
Beta (6 months)		0,55	



Buy, new PT EUR1.23 (was EUR1.50)

Safeguarding values in volatile markets

We have updated our estimates and our price target for Scherzer&Co. AG following the market turmoil witnessed over the past two months. We now forecast the company to be loss making in FY11e to the extent of EUR-4.4m pre-tax, solely driven by negative mark-to-market valuations on its investment portfolio in H211e.

Overall, this drives down our portfolio NAV estimate to EUR1.18 by 2012e to which we add our cumulative fair value of additional settlement claims of EUR0.27 2012e. Our 15% discount on the resulting fair value remains unchanged, hence we derive a new price target of EUR1.23 (down from EUR1.50).

Looking into the portfolio itself, Scherzer faced a higher than expected volatility in its core holding portfolio. This mainly -and unfortunately- affected three of the largest portfolio holdings namely Generali Deutschland AG, Biotest AG and Stada AG. While we believe that valuations for both Generali Deutschland AG and Biotest AG may recover quickly once the market has dealt with the PIIGS crisis, we fear that management mistakes and eroded investor trust following write-downs in Eastern Europe will make it tough for Stada AG to move back into the forefront of investor interest

In spite of all the market disruption, Scherzer continued its strategy of combining highly valuable holdings (long-term investments, value-oriented strategy) with opportunistic investments in skillful niche market players predominantly domiciled in Germany. To us, sticking to this local strategy and hence continue betting on one of the strongest economies in Europe makes absolute sense in a market not looking into fundamental valuations at all. Having talked to company management in more detail, we are highly convinced that this strategy is not about to change and that Scherzer will continue sticking to its holdings as long as fundamental drivers do not change significantly. As a result, we are willing to look through shorter-term and unwarranted volatility in Scherzer's NAV caused by unrealized losses and further believe in write-backs on the Top10 holding portfolio during 2012e.

As mentioned above we do see a very interesting optionality hidden in Scherzer's NAV driven by additional settlement claims. These outstanding claims usually refer to compensation claims for minority shareholders in squeeze-out situations. Actually, the success rate of court approvals for these claims has been relatively high and this is why we continue adding a certain element of the total EUR74.2m claims on Scherzer's books to our fair value on a rolling base. We highlight that Scherzer carries these claims at zero value on its balance sheet. For details on our calculation methods and the resulting fair value please refer to our initiation report published April 14, 2011.

In our view, the share price of Scherzer & Co. AG currently reflects the extremely high macro and market uncertainty. In addition, higher than anticipated volatility in its Top10 holding portfolio caused a quick deterioration in Scherzer's underlying NAV. However, we believe the latter to recover during the course of 2012e making the year 2011 just a temporary 'red light stop' on the road to EUR100m NAV long-term. Consequently, our Buy rating remains unchanged with a new price target of EUR1.23 fully adjusted to reflect current market conditions.

Michael Rohr, rohr@silviaquandt.de

+49-69-95 92 90 93 189

Please inform yourself of important disclosures and disclaimers in the appendix



Table 1: Top 10 holding portfolio hit by extreme market volatility

Company	Price	Value (SQRe)	Strategy
BIOTEST AG	39.80	4,996,890	CHANCE
GENERALI DEUTSCH	55.50	4,023,750	VALUE
EXCEET GROUP SE	7.50	2,087,915	CHANCE
INVISION SOFTWAR	11.81	2,066,750	CHANCE
WUESTENROT & WUE	15.09	2,037,150	VALUE
GK SOFTWARE AG	35.34	1,943,700	CHANCE
ANDREAE-NORIS	28.50	1,600,000	VALUE
HIGHLIGHT COM-BR	3.23	1,631,205	CHANCE
FREENET AG	9.00	1,417,932	CHANCE
STADA ARZNEIMITT	16.00	1,440,000	VALUE

^{*}Source: Bloomberg, Silvia Quandt Research estimates

Looking into the Top10 holdings in more detail, we raised our eyebrows when generating charts for the three most prominent movers. While the Stada share price performance did not come as a surprise given the recent additional write-downs in Eastern Europe erasing almost one year of profits (and investor trust completely), we were surprised to see Biotest and especially Generali Deutschland performing that badly. While the latter may be influenced by the negative newsflow around the mother company holding significant PIIGS exposure, we believe the pressure to have come from small cap funds being forced to reduce positions to curb risks and safeguard performance as well as servicing outflows. With Generali Deutschland being a relatively illiquid name and played by only a very few specialist and knowledgeable investors, we sense that the market turmoil led to exactly this forced selling putting extreme pressure on the name. On a more positive note, we believe this to reverse once markets calm down hence it should result in write-backs over time. The same holds true for Biotest, in our eyes, as nothing fundamentally new and/or negative has been reported by the company since the PIIGS crisis started to bite just over two months ago. Below, we attach the three charts to visualize how deeply the portfolio NAV must have been hit by these three names just within a quarter.

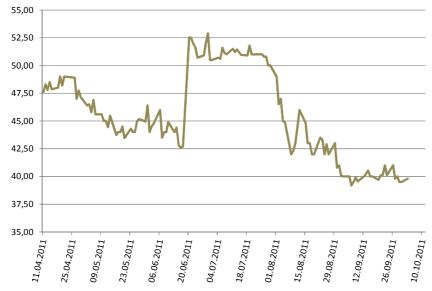
Chart 1: Generali Deutschland (GE1 GY) share price performance suddenly turned



*Source: Bloomberg, Silvia Quandt Research

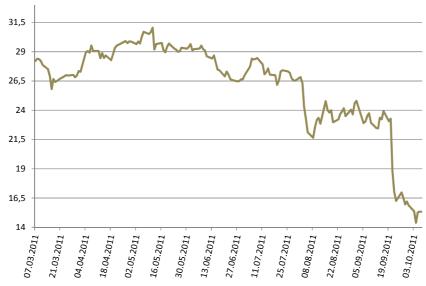


Chart 2: Biotest (BIO GY) down on no news



*Source: Bloomberg, Silvia Quandt Research

Chart 3: Yet Stada (SAZ GY) was sent down for a reason



*Source: Bloomberg, Silvia Quandt Research



Table 2: Detailed P&L and divisional forecasts - Scherzer&Co. AG

Income Statement, EUR 000's	H1 2009	H2 2009	H1 2010	H2 2010	2009	2010	2011e	2012e	2013e
Net interest expense	-240	-248	-210	-80	-488	-290	-159	-211	-170
Net interest and other income	230	-20	0	0	210	0	0	0	0
Performance fees	0	0	0	0	0	0	0	0	0
Results from trading operations (Realized gains)	-1.970	2.011	-1.440	2.570	41	1.130	-7.580	1.211	1.090
Investment gains / Dividends	430	107	1.010	180	537	1.190	1.575	1.476	1.565
Other ordinary results / Write-backs	3.510	2.939	1.670	1.200	6.449	2.870	2.408	2.688	2.850
Operating income	1.960	4.788	1.030	3.870	6.748	4.900	-3.597	5.375	5.505
Personnel expenses	-100	-117	-160	-160	-217	-320	-272	-283	-306
General expenses	-230	-300	-270	-280	-530	-550	-561	-572	-584
Depreciation	0	-5	0	0	-5	0	0	0	0
Operating expenses	-330	-422	-430	-440	-752	-870	-833	-855	-889
Income before tax	1.630	4.367	600	3.430	5.997	4.030	-4.430	4.520	4.616
Tax	-163	-467	-18	-82	-630	-100	665	-678	-692
Effective tax rate	10,0%	10,7%	3,0%	2,4%	10,5%	2,5%	15,0%	15,0%	15,0%
Net Income	1.467	3.900	582	3.348	5.367	3.930	-3.766	3.842	3.924

Equity Capital	H1 2009	H2 2009	H1 2010	H2 2010	2009	2010	2011e	2012e	2013e
Equity (reported, EUR 000's)					29.450	33.380	29.614	33.456	37.380
o/w goodwill/intangibles					0,3	0,3	0,3	0,3	0,3
Tangible equity					29.449	33.380	29.614	33.456	37.380
Tangible equity/total assets					72,0%	67,7%	64,0%	73,8%	79,7%

NAV data	H1 2009	H2 2009	H1 2010	H2 2010	2009	2010	2011e	2012e	2013e
Portfolio value					40.379	48.636	41.341	42.994	46.434
Debt					10.593	15.470	8.470	11.281	9.053
NAV					29.786	33.166	32.871	31.713	37.381
P/NAV					0,90	0,99	0,81	0,84	0,71
P/NAV including claims value (cumulative)					0,90	0,92	0,70	0,68	0,58
EPS (reported)					0,20	0,14	-0,14	0,14	0,14
P/E					5,0	8,4	neg.	6,9	6,8

^{*}Source: Company reports, Bloomberg, Silvia Quandt Research



Risk notice, legal information, Disclaimer

1. General risk notice

Investments in securities generally involve high risks. A complete loss of the invested capital cannot be excluded with this investment form. Potential investors should be aware of the fact that the prices of securities can fall as well as rise and that income from security investments may partly be subject to considerable fluctuations. Hence, no warranties or guarantees can be given in respect of the future performance of the mentioned securities and the attainable yield of the investment.

2. Information according to section 34b German Securities Trade Act (WpHG) and according to the German Regulation concerning the Analysis of Financial Instruments (FinAnV):

2.1. Information about the publisher, responsible company, transmission of financial analyses:

Company responsible for the preparation and publication: Silvia Quandt Research GmbH, Grüneburgweg 18, 60322 Frankfurt / Main.

Sole holder of the shares of Silvia Quandt Research GmbH is Silvia Quandt & Cie. AG, Grüneburgweg 18, 60322 Frankfurt / Main.

Silvia Quandt & Cie. AG acts in Germany as an intermediary bound by contract according to section 2 subsection 10 German Banking Act (KWG) on behalf and for the account of biw Bank für Investments und Wertpapiere AG as far as it affects investment brokerage and contract brokerage as well as placement business according to section 1 subsection 1a sentence 2 No. 1, 1 c and No. 2 KWG. In case of the transmission of financial analyses by Silvia Quandt & Cie. AG within the scope of the aforementioned finance services, this activity is attributed to biw bank für Investments und Wertpapiere AG. biw bank für Investments und Wertpapiere AG is subject to supervision by the Federal Financial Supervisory Authority (BaFin), Graurheindorfer Straße 108, D-53117 Bonn and Lurgiallee 12, D-60439 Frankfurt am Main.

Author of the present financial analysis: Michael Rohr, Deputy Head of Research

2.2. Sources of information and summary of the basis of valuation and the valuation methods applied during the preparation

2.2.1. Sources of information:

Essential sources of information for the preparation of this document are publications in interior and foreign media like information services (e.g., Reuters, VWD, Bloomberg, dpa-AFX, among others), business press (e.g., "Börsenzeitung" (financial paper), "Handelsblatt", "Frankfurter Allgemeine Zeitung", Financial Times, among others), specialized press, published statistics, rating agencies as well as publications of the analysed issuers.

All information refers to the date of the publication: [Date, time, refer to the date at the end of the disclaimer]

2.2.2. Summary of the basis of valuation and the valuation methods used during the preparation:

Within the scope of the evaluation of enterprises the following valuation methods are applied: multiplier models (stock exchange value / profit, stock exchange value / cash flow, stock exchange value / book value, Enterprise Value (EV) / turnover, EV / EBITA, EV / EBITA, EV / EBITA, PV / EBITA, EV / EBITA

Silvia Quandt Research GmbH uses a 3-stage absolute share rating system. The respective recommendations /classifications /ratings refer to a time frame of at least 6 to a maximum of 18 months and are connected with the following expectations:

BUY: The expected yield, based on the determined target price, incl. dividend payment within the respective suitable time frame amounts to > = + 10%.

NEUTRAL: The expected yield, based on the determined target price, incl. dividend payment within the suitable time frame amounts to between -10% and <+10%.

AVOID: The expected yield, based on the determined target price, incl. dividend payment within the suitable time frame amounts to <= - 10%.

2.3. Update

A specific update of the present analysis at a firm time has currently not yet been determined. The analysis and the opinions and assessments contained therein merely reflect the perspective taken at the date stated on the first page of the analysis. Silvia Quandt Research GmbH reserves the right to make an update of the analysis or the opinions and assessments contained therein without prior notice. The decision whether and when an update is made lies solely in the discretion of Silvia Quandt Research GmbH.

2.4. Information about possible conflicts of interest

According to section 34b WpHG and according to the FinAnV, among other things, when preparing a financial analysis an obligation exists to point out possible conflicts of interest in relation to the analysed finance instrument or the issuer.

2.4.1. Conflict of interests of Silvia Quandt Research GmbH

Possible conflicts of interest may be in existence with the employees of Silvia Quandt Research GmbH who have prepared the analysis/ with Silvia Quandt Research GmbH as the company responsible for the preparation or with its affiliated enterprises/ with other persons or enterprises who act for Silvia Quandt Research GmbH or its affiliated enterprises and who assist in the preparation of the analysis, respectively in relation to the following financial instruments or issuers mentioned in this analysis.

- 1. There is an essential shareholding (= holding > 5% of the share capital) between the aforementioned persons and/or enterprises and the issuer who or his financial instruments are the subject of the financial analysis.
- 2. The remuneration of the aforementioned persons and/or enterprises is dependent on investment banking transactions of their own enterprise or of enterprises affiliated with them within the scope of the activity as an intermediary bound by contract with biw bank für Investments und Wertpapiere AG.



- 3. In their trading portfolio the aforementioned persons and/or enterprises regularly hold financial instruments which or the issuer of which are subjected to the financial analysis.
- 4. The aforementioned persons and/or enterprises hold in respect of the financial instruments, which or the issuer of which are subjected to the financial analysis, a net short (short position) of at least 1 percent of the share capital of the issuer.
- 5. The aforementioned persons and/or enterprises supervise financial instruments, which or the issuer of which are subjected to the financial analysis, within the scope of an outsourcing arrangement with biw bank für Investments und Wertpapiere AG, in a market by placing purchase or selling orders (Market Making/Designated sponsoring).
- 6. The aforementioned persons and/or enterprises were involved within the preceding twelve months as an intermediary bound by contract with biw bank für Investments und Wertpapiere AG in the public offering of financial instruments, which or the issuer of which are subjected to the financial analysis.
- 7. The aforementioned persons and/or enterprises acted as an intermediary bound by contract with biw bank für Investments und Wertpapiere AG within the scope of the listing on the stock exchange of the issuer, who or whose financial instruments are subjected to the financial analysis, as an issuing bank or a selling agent.
- 8. The aforementioned persons and/or enterprises, within the preceding twelve months and towards the issuer, who or whose financial instruments are subjected to the financial analysis, were bound by an agreement about services in connection with investment banking transactions within the scope of a position as an intermediary bound by contract with biw bank für Investments und Wertpapiere AG or received in this period from such an agreement a benefit or a performance promise.
- 9. The aforementioned persons and/or enterprises, within the scope of the position as an intermediary bound by contract with biw bank für Investments und Wertpapiere AG, expect from the issuer, who or whose financial instruments are subjected to the financial analysis, during the next three months remunerations for services in connection with investment banking transactions or seek such remunerations.
- 10. The aforementioned persons and/or enterprises have concluded an agreement for the preparation of a financial analysis with the issuer, who or whose financial instruments are subjected to the financial analysis.
- 11. This financial analysis had been made accessible for the issuer, who or whose financial instruments are subjected to the financial analysis, before publication and was modified subsequently.
- 12. The aforementioned persons and/or members of the management board of the aforementioned enterprises hold seats on the board of directors or seats on the supervisory board with issuers, who or whose financial instruments are subjected to the financial analysis.
- 13. The aforementioned persons and/or enterprises have other important financial interests relating to the issuer, who or whose financial instruments are subjected to the financial analysis.

Silvia Quandt Research GmbH has adopted measures of precaution to prevent and avoid possible conflicts of interest in preparing and transmitting financial analyses as far as possible or to deal with such conflicts adequately. In particular, a Watch- and a Restricted list are maintained, and in-house information barriers (Chinese Walls) have been installed to block the access of employees who prepare financial analyses to any information which could give rise to conflicts of interest in relation to the issuers concerned. As far as a conflict of interests exists, it will be disclosed.

2.4.2. Conflicts of interest biw bank für Investments und Wertpapiere AG when transmitting the financial analysis

Possible conflicts of interests may be in existence with biw bank für Investments und Wertpapiere AG during the transmission of this financial analysis and with natural persons who act for biw bank für Investments und Wertpapiere AG and its affiliated enterprises, respectively in relation to the following financial instruments or issuers mentioned in this analysis.

- 1. There is an essential shareholding (= holding > 5% of the share capital) between the aforementioned persons and/or enterprises and the issuer who or his financial instruments are the subject of the financial analysis.
- 2. The remuneration of the aforementioned persons and/or enterprises is dependent on investment banking transactions of their own enterprise or of affiliated enterprises.
- 3. In their trading portfolio the aforementioned Persons and/or enterprises regularly hold financial instruments which or the issuer of which are subjected to the financial analysis.
- 4. The aforementioned persons and/or enterprises hold in respect of the financial instruments, which or the issuer of which are subjected to the financial analysis, a net short (short position) of at least 1 percent of the share capital of the issuer.
- 5. The aforementioned persons and/or enterprises supervise financial instruments, which or the issuer of which are subjected to the financial analysis, in a market by placing purchase or selling orders (Market Making/ Designated Sponsoring).
- 6. The aforementioned persons and/or enterprises were involved within the preceding twelve months in lead managing a consortium for in the public offering of financial instruments, which or the issuer of which are subjected to the financial analysis.
- 7. The aforementioned persons and/or enterprises acted as an issuing bank or a selling agent within the scope of the listing on the stock exchange of the issuer, who or whose financial instruments are subjected to the financial analysis.
- 8. The aforementioned persons and/or enterprises, within the preceding twelve months and towards the issuer, who or whose financial instruments are subjected to the financial analysis, were bound by an agreement about services in connection with investment banking transactions or received in this period from such an agreement a benefit or a performance promise.
- 9. The aforementioned persons and/or enterprises expect from the issuer, who or whose financial instruments are subjected to the financial analysis, during the next three months remunerations for services in connection with investment banking transactions or seek at such remunerations.
- 10. The aforementioned persons and/or enterprises have concluded an agreement for the preparation of a financial analysis with the issuer, who or whose financial instruments are subjected to the financial analysis.
- 11. This financial analysis had been made accessible for the issuer, who or whose financial instruments are subjected to the financial analysis, before publication and was modified subsequently.
- 12. The aforementioned persons and/or members of the management board of the aforementioned enterprises hold seats on the board of directors or seats on the supervisory board with issuers, who or whose financial instruments are subjected to the financial analysis.



13. The aforementioned persons and/or enterprises have other important financial interests relating to the issuer, who or whose financial instruments are subjected to the financial analysis.

biw Bank für Investments und Wertpapiere AG has adopted measures of precaution to prevent and avoid possible conflicts of interest during the preparation and transmission of financial analyses as far as possible or to deal with such conflicts adequately. In particular a Watch- and a Restricted list are maintained, and in-house information barriers (Chinese Walls) have been installed to block the access of employees who transmit financial analyses to any information which could give rise to conflicts of interest in relation to the issuers concerned. As far as a conflict of interests exists. it will be disclosed.

2.5. Quarterly overview according to section 5 subsection 4 No. 3 FinAnV

Silvia Quandt Research GmbH evaluates the circulation of its recommendations once in the quarter. The quarterly overview is visible on the internet under www.silviaquandt.de.

3. Disclaimer

This document was prepared by Silvia Quandt Research GmbH exclusively for purposes of information. It constitutes neither a contract nor any obligation.

This document is intended exclusively for the use by persons from their home country who are familiar with the purchase and sale of securities due to their occupation and, thus, who dispose of according knowledge. The duplication, transmission and circulation, in parts or as a whole, is permitted only after the prior written consent of Silvia Quandt Research GmbH has been granted. An illegitimate transmission to third parties is not permitted.

This document may not be distributed in Great Britain without the prior written consent of Silvia Quandt Research GmbH. In this case, solely persons are authorized to take delivery who have professional experience with investments in securities and fall within the scope of the provision of article 19 (5) of the financial services and markets act 2000 (financial promotion) order 2005 (the order) in the respectively relevant version; or persons who are subject to article 49 (2) (a) to (d) of the order. Any transmission or distribution to persons who are not subjected to this is not permitted.

This document or a copy of it may not be taken into or forwarded to Australia, Japan, Canada or the United States of America or directly or indirectly distributed in Australia, Japan, Canada or the United States of America or to any citizen of these countries. In no case this document may be forwarded or distributed to US-persons who are subjected to the United States Securities Act.

In other countries or to citizens of other countries the distribution of this document can also be limited by law. The addressee of this document has to inform himself about respective restrictions and observe these accordingly.

This document is not intended to be and may not be construed as a recommendation, an offer or a solicitation of an offer for the acquisition, the disposal or the subscription of any security or of any investment. It does in no case constitute an investment consulting and in no case serves as a purchase or sales recommendation. An investment decision may not be based on this document. Potential investors should individually consult with suitable persons prior to their investment decision. [Within the scope of the public offer [] a security prospectus was prepared which is available under []. Potential investors are advised to peruse this document before purchasing the securities.]

This document prepared by Silvia Quandt Research GmbH is based on information from sources (publicly accessible information at the date of the publication that may change nevertheless) which Silvia Quandt Research GmbH considered to be reliable, but are de facto not accessible to an independent verification. Despite careful assessment, Silvia Quandt Research GmbH does not give any guarantee and warranty for the completeness and accuracy of the prepared document and does not assume any liability for the completeness and accuracy; any responsibility and liability is excluded provided that on the part of Silvia Quandt Research GmbH deliberate intention or gross negligence does not exist.

All statements and opinions are exclusively such of Silvia Quandt Research GmbH or the author and can be modified without prior notice. Any mistakes in the document due to misapprehensions can be rectified by Silvia Quandt Research GmbH; in this respect Silvia Quandt Research GmbH cannot be held to account for damages incurred from these mistakes, unless the mistakes can be attributed to grossly negligent behavior of Silvia Quandt Research GmbH. Silvia Quandt Research GmbH does not assume any liability for pecuniary detriments, unless these are based on deliberate intention or gross negligence. With the acceptance of this document the reader or the user of this document agrees with the stated risk notice, the legal information and the disclaimer and agrees to be bound by the aforementioned terms as well as to make the information contained in this analysis exclusively accessible for entitled persons. The user of this document is obliged towards Silvia Quandt Research GmbH to compensate for all damages, claims, losses and disadvantages incurred as a result of or in connection with the unauthorized use of this document.

The preparation of this document is subject to German law. The legal venue for all disputes is Frankfurt am Main (Germany). Should a provision of this disclaimer be or become ineffective, the remaining provisions of this disclaimer remain unaffected thereof.

3.1. Issuer and notice according to section 4 subsection 4 No. 4 FinAnV about preceding publications during the last twelve months about the security or the issuer

Issuer of the analyzed finance instrument is Scherzer & Co. AG.

3.2. Date of the first publication and date and time of the price of financial instruments

Company	1st publication	Price €	Recommendation	Target €
Scherzer & Co. AG	05.04.2011	1,27 €	Buy	1,50 €

3.3. Overview of our financial analyses of securities or issuers during the last twelve months

Company	Date of issue	Price at issue	Recommendation	Target price
Scherzer & Co. AG	05.04.2011	1,27 €	Buy	1,50 €

${\bf 3.4.}\ Information\ about\ possible\ conflicts\ of\ interest$

3.4.1. Conflict of interests of Silvia Quandt Research GmbH



2.4.1.1.	2.4.1.2.	2.4.1.3.	2.4.1.4.	2.4.1.5.	2.4.1.6.	2.4.1.7.	2.4.1.8.	2.4.1.9.	2.4.1.10.	2.4.1.11.	2.4.1.12.	2.4.1.13.
Bet: >5%	Comp.	Trade	Short >1%	DS	ECM act.	IPO	Comp.Res.	Comp.ECM	Contract	Inform.	Mandate	Holding
									Х			

3.4.2. Conflicts of interest biw bank für Investments und Wertpapiere AG when transmitting the financial analysis

2.4.2.1.	2.4.2.2.	2.4.2.3.	2.4.2.4.	2.4.2.5.	2.4.2.6.	2.4.2.7.	2.4.2.8.	2.4.2.9.	2.4.2.10.	2.4.2.11.	2.4.2.12.	2.4.2.13.
Bet: >5%	Comp.	Trade	Short >1%	DS	ECM act.	IPO	Comp.Res.	Comp.ECM	Contract	Inform.	Mandate	Holding
		Х		Х					Х			

3.5. Publication according to article 5 (4) no. 3 of the German Regulation concerning the analysis of financial instruments (Finanzanalyseverordnung):

Number of recommendations from Silvia Quandt Research GmbH in 2011	Thereof recommendations for issuers to which investment banking services were provided during the preceding twelve months
Buys:103	35
Neutral: 37	6
Avoid: 6	0

This document is not intended for use by persons resident in any jurisdiction that regulates access to such documents by applicable laws. Investment decisions must not be based on any statement in this report. Persons in possession of this document should inform themselves about possible legal restrictions and observe them accordingly. In case of uncertainty persons should not access and consider this document. This document is not intended for use by persons that are classified as US-persons under the United States Securities Act.

Frankfurt am Main, 12.10.2011

Silvia Quandt Research GmbH

Grüneburgweg 18 60322 Frankfurt

Tel: + 49 69 95 92 90 93 -0 Fax: + 49 69 95 92 90 93 - 11