Company Presentation

SCC_Small Cap Conference 01/09-02/09/2014



- 1. Executive Summary
- 2. Investments
- 3. Portfolio
- 4. Financials
- 5. Summary



Executive Summary Scherzer & Co. AG

Scherzer & Co. AG is a Cologne, Germany-based investment holding company whose object is to pursue long-term capital appreciation for its shareholders through investments that are both safety-oriented and opportunistic.

From safety-oriented aspects investments are undertaken in takeover bid/squeeze-out stocks and value stocks where the market price appears underpinned on the downside. Price-stabilising features may be a "natural floor" in the case of structural measures, either announced or in progress, or excellent balance sheet and earnings quality in the case of value stocks.

It also invests in companies offering enhanced opportunity potential at predictable risk, focusing especially on select growth companies with a sustainable business model. However, the market is also analysed for special situations that can offer attractive risk-reward profiles for diverse reasons. In addition, the company gladly seizes upon opportunities to participate in promising capital measures or secondary placings.



Scherzer & Co. AG Mission Statement

- As mid-term target, to build an investment portfolio with equity financing of at least EUR 100 million.
- To establish the company as one of the top quoted investment holding companies in the area of special situations and corporate actions.
- The position of the company as a relevant partner for transactions in the area of special situations.
- To achieve sustained capital appreciation.

- 1. Executive Summary
- 2. Investments
- 3. Portfolio
- 4. Financials
- 5. Summary



Investments Investment universe

We primarily analyse investment in regions under German jurisdiction. However, Scherzer & Co. AG basically invests opportunistic.

We believe that most market valuations are efficient. But due to human irrationality, valuations are occasionally incorrect, creating investment opportunities on the market.

We aim to use these opportunities on a focused portfolio. A company's market capitalization or listing on an index are of rather minor importance. We also do not focus in any one sector. Any plausible and convincing business model is of potential interest for us.

Such investment opportunities usually occur in the following three categories, which is why Scherzer & Co. AG focuses in them:

Unknown

- 500-1000 shares without coverage
- Microcaps
- No interest in investor relations
- Illiquid trade

Unloved

- Business model is misconceived
- Unpopular sector
- Restructuring scenario
- Earnings power is misconceived

Special situation

- Takeover situation
- Squeeze-out seems likely
- Affiliation agreement seems likely
- Capital measures
- Reorientation



Investments Selection process

Notifications Research On-site visits Network Internal database

Investment proposa

Qualitative factors

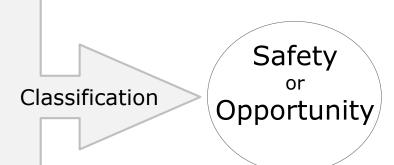
- Management
- Barriers to market entry
- Corporate philosophy
- Market growth
- Competitive advantages

Quantitative factors:

- Balance sheet strength
- Margins
- Cash flow
- P/E & P/B ratios

Opportunities through structural measures:

- Shareholder structure (WpHG)
- Level of group integration
- Credit-worthiness of majority shareholder
- Assessment from appraisal reports
- Potential for success from independent adjudicator





Investments Safety and Opportunity

Risk-reduced capital appreciation while the same time seizing upon interesting capital market opportunities:

Safety:

- Investments with a natural "Floor"
- Special balance sheet quality: net cash position, little/ no debt, share price (significantly) below book value
- Strong and/or strategic principal shareholder
- Special earnings quality: sustained, positive earnings, as far as possible non-cyclical business, dividend continuity, sustained free cash flows

Opportunity:

- Investments in sustainable models with appropriate growth potential
- Special situations
- Seizing upon opportunity potential presented by capital measures (restructurings, recapitalizations, growth financials)
- Participating in corporate Realignments



Seite 9

Investments Example: Opportunity

Tipp24 SE



WKN: TPP 024

Sector: Internet lottery

Market capitalisation: EUR 286 million Majority Shareholder: 24.99% Oliver

Jaster

Business model:

Tipp24 SE holds equity interests in a number of companies in the UK and Spain which enable participation in lottery-based games via the Internet.

Investment case:

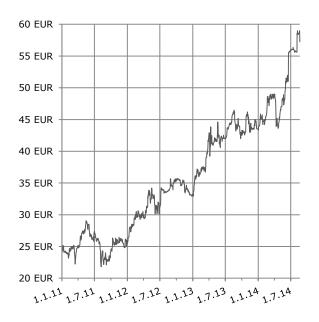
- The transfer of headquarters to the UK was carried out in February of 2014.
- The Company will at the end of April issue a one-off special dividend in the amount of EUR 7.50. The yearly dividend should be at least EUR 1.50.
- The Company's own IT infrastructure and its process knowhow additionally constitute a significant asset for third parties as well and could be licensed out or monetarised on a transaction-by-transaction basis.
- End of July 2014 in a newspaper article was published possible actions that could jeopardize the business environment of foreign internet lotteries such as Tipp24. A few days later, the company also gave out an adjustment of its earnings forecast.



Seite 10

Investments Example: Safety

WMF AG



WKN: 780 303 preferred stocks

Sector: Tabelware

Market capitalisation: EUR 267 million Majority shareholder: KKR 96.83% common stocks, 6.17% preferred stocks

Business model:

In August 2012, Finedining Capital GmbH, a KKR subsidiary, made an offer of EUR 47.00 for common shares and EUR 31.80 for preferred shares. The price offered for the common shares represents a premium of 24% relative to the closing price on 5 July 2012. However, the premium on preferred shares only amounts to 0.15%. This was only equal to the three-month average and therefore the statutory minimum price.

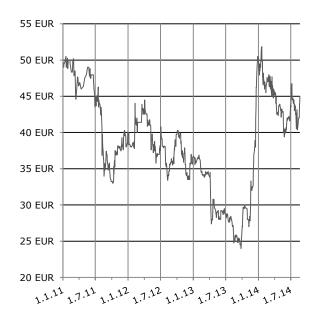
- In August 2012, Finedining Capital GmbH, a KKR subsidiary, made an offer of EUR 47.00 for common shares and EUR 31.80 for preferred shares. The price offered for the common shares represents a premium of 24% relative to the closing price on 5 July 2012. However, the premium on preferred shares only amounts to 0.15%. This was only equal to the three-month average and therefore the statutory minimum price.
- On 14/07/2014 the Fine Dining Capital GmbH has republished a public tender offer for the preferred shares. The initial offer price increased on 06/08/2014 by 53 euros to 58 euros per preferred share. It is aiming to exclude the minority shareholders. The offer is only completed if KKR holds at least 90% of the registered capital.



Seite 11

Investments Example: Opportunity

GK Software AG



WKN: 757 142 Sector: Software

Market capitalisation: EUR 85 million

Majority shareholder: 55.21% company

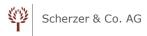
founder, 7% Scherzer & Co. AG,

5.29% SAP AG

Business model:

GK Software AG is a technologically leading software partner to retail with extensive solutions for branches and central corporate sites. Well-known customers like Galeria Kaufhof, Douglas, EDEKA, Lidl, Netto Marken-Discount and Tchibo are served.

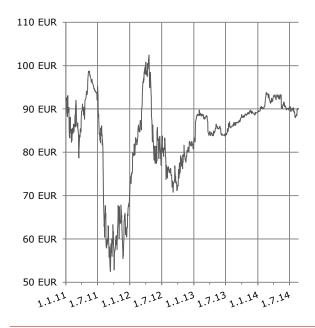
- GK software is in use worldwide, in more than 35 countries and in more than 36,000 branches using 175,800 installations.
- In December 2013, SAP and GK Software were given the award by the largest Swiss retailer Migros to carry out one of the most significant European retail projects. In tandem, SAP AG has joined GK Software via a 5.29% cash increase in capital. SAP AG has subscribed to 100,000 new shares at EUR 37.82.
- SAP AG has additionally been granted a purchase option for the directly and indirectly held shares of the founders, valid up through the end of 2020.



Seite 12

Investments Example: Safety

MAN SE



WKN: 593 700 common stocks

Sector: Automotive industry

Market capitalisation: EUR 12.70 billion
Majority shareholder: 75.03% Volkswagen

ΑG

Business model:

The MAN Group is one of Europe's leading commercial vehicle, engine and mechanical engineering companies, generating annual revenue of around EUR 15.8 billion and employing a workforce of approx. 54,300 worldwide. MAN is a supplier of trucks, buses, diesel engines, turbomachinery and turnkey power plants, with all corporate divisions holding leading market positions.

- More than 75% of VW Group's share capital is held by Truck & Bus GmbH.
- A profit and loss transfer agreement with Volkswagen AG was resolved at the shareholders' meeting held on 6 June 2013.
- Under this structural measure, the company will pay a cash settlement of EUR 80.89 per ordinary and preferred share as well as compensation to the net sum of EUR 3.07 per ordinary and preferred share.



Seite 13

Investments Example: Opportunity

Francotyp-Postalia Holding AG



WKN: FPH 900

Sector: Industry

Market capitalisation: EUR 71 million

Majority shareholder: 10.3% Klaus Röhrig,

3.03% Scherzer & Co. AG,

82.14% free-float

Business model:

Francotyp-Postalia is an expert in communication by letter. With 11 subsidiaries and more than 80 retailers the company is present in all of the most important world markets and has with more than 250,000 installed franking machines a global market share of about 10%.

- After a successful turnaround, Francotyp-Postalia AG has continued to show good annual profits. For 2013 sales and most especially profits were starkly improved. While sales grew by 2%, consolidated profits could be increased by more than 23%. There are good prospects that a dividend will already be paid for the business year just ended.
- The new marketing strategy has shown very promising initial success. In its traditional business, there is still considerable potential for improving sales and especially for profits. Rising dividends are probable in the coming years.
- Mentana Claimsoft GmbH, a subsidiary of FPH AG, is the first accredited DE mail service provider and with that has access to a potentially highly attractive market for the future. Well-known clients have already been recruited in the face of strong competition.

- 1. Executive Summary
- 2. Investments
- 3. Portfolio
- 4. Financials
- 5. Summary



Portfolio The 10 largest equity positions*

1.	MAN SE common stocks	WKN 593 700	8.02 %	Safety
2.	GK Software AG ¹	WKN 757 142	7.22 %	Opportunity
3.	Württ. Lebensversicherung AG	WKN 840 502	6.26 %	Opportunity
4.	WMF AG preferred stocks	WKN 780 303	4.82 %	Safety
5.	Allerthal-Werke AG	WKN 503 420	4.73 %	Safety
6.	Invision AG	WKN 585 969	4.17 %	Opportunity
7.	MAN SE preferred stocks	WKN 593 703	4.16 %	Safety
8.	Biotest AG common stocks	WKN 522 720	3.81 %	Opportunity
9.	R.Stahl AG	WKN A1P HBB	3.45 %	Opportunity
10.	Highlight Communications AG	WKN 920 299	2.89 %	Opportunity
		Total:	49.53 %	

^{*} In order to portfolio size based on share prices as of 22 August 2014

** percentage of the total portfolio

1 summed up current/ non-current assets



Portfolio News

- Scherzer & Co. AG has tendered its entire position in the context of increased offer of 58 EUR for WMF AG preferred shares.
- After the announcement of a takeover bid by Dürr Technologies GmbH an participation in Homag Group AG has been built up.
- Share position continued to be extended at Württembergische Lebensversicherung AG.
- The current value of Scherzer & Co. AG's portfolio currently amounts to EUR 1.83 per share. Based on a share price of EUR 1.70, Scherzer & Co. AG is quoted down approximately 7.10% on the asset value as of 22 August 2014, taking into account its liabilities. It should be noted that the calculated value is not derived from audited financial statements. The portfolio valuation does not take into account improvement rights and taxes.



Portfolio Subsequent improvement volume

Page 17

- An interesting corollary of investments in takeover bid/squeeze-out stocks are the successive, significant volumes of subsequent improvement rights (additional settlement claims). They represent potential claims arising from court arbitration awards sought in the wake of structural measures at listed companies.
- The volume tendered as of 22 August 2014 is approximately EUR 100 million.
- The subsequent improvement rights are not carried on the balance sheet.
- Scherzer & Co. AG's tendered volume amounts to in excess of **EUR 115 million** if the improvement rights of Allerthal-Werke AG and RM Rheiner Management AG attributable to the company on account of its participation are taken into account.



Portfolio Selected project completions

	IBS	excell	.collab.	manufact.	AG
_	כטו	CVCCII	.conab.	illallulact.	ΛU

Disposed in January 2014

Pironet NDH AG

Disposed in September 2013

Generali Deutschland Holding AG

Disposed in July 2013

hotel.de AG

Disposed in December 2012

Andreae-Noris Zahn AG

Blockdeal in June 2012

Pixelpark AG

Disposed in March 2012

Repower Systems S.E.

Squeeze-out completed in October 2011

buch.de internetstores AG

Blockdeal in March 2011

SAF Simulation Analysis & Forecasting AG

Blockdeal in March 2011

- 1. Executive Summary
- 2. Investments
- 3. Portfolio
- 4. Financials
- 5. Summary



Page 20

Financials Capital development

- Public limited company founded in 1910:
 - Articles of association created as Porzellanfabrik Zeh, Scherzer und Co. AG.
- Capital increases between 2005 and 2007:
 - Increase in share capital through four separate capital increases from EUR 883,750.00 to EUR 27,219,499.00, in other words from 883,750 bearer shares to 27,219,499.
- Capital increase in 2012:
 - Increase in share capital from EUR 27,219,499.00 to EUR 29,940,000.00, in other words from 27,219,499 bearer shares to 29,940,000 at an issue price of EUR 1.15 per share. The 2,720,501 new shares are entitled to dividends from 1 January 2012 and were subscribed to by institutional investors. The capital increase was entered into the commercial register of Cologne in November 2012.



Financials Balance sheet figures

		30/06/14	31/12/13
Securities classified as non-current assets	EUR '000	21,687	21,119
Securities classified as current assets	EUR '000	45,435	47,801
Total assets	EUR '000	68,050	69,942
Shareholders' equity	EUR '000	46,467	43,627
Subscribed equity	EUR '000	29,940	29,940
Bank liabilities	EUR '000	18,880	24,028
Equity ratio	%	68.29	62,38



Financials Income statement

		01/01-30/06/14	01/01-30/06/13
Profit/ loss on ordinary activities	EUR '000	3,290	879
Net income/ loss for the year	EUR '000	2,841	722
Earnings per share	EUR	0.09	0.02



Financials Income statement

		01/01-30/06/14	01/01-30/06/13
Realized gains	EUR '000	6,112	2,818
Realized losses	EUR '000	799	410
Other operating gains	EUR '000	1	731
Dividend income	EUR '000	1,266	785
Other interest and similar income	EUR '000	81	173



Financials Income statement

		01/01-30/06/14	01/01-30/06/13
Wages and salaries	EUR '000	485	207
Write-downs	EUR '000	3	0
Other operating expenses	EUR '000	261	216
Write-downs to fair value at reporting date	EUR '000	2,321	2,502
Interest and similar expenses	EUR '000	290	281
Taxes on income	EUR '000	449	157



Financials Share / NAV performance

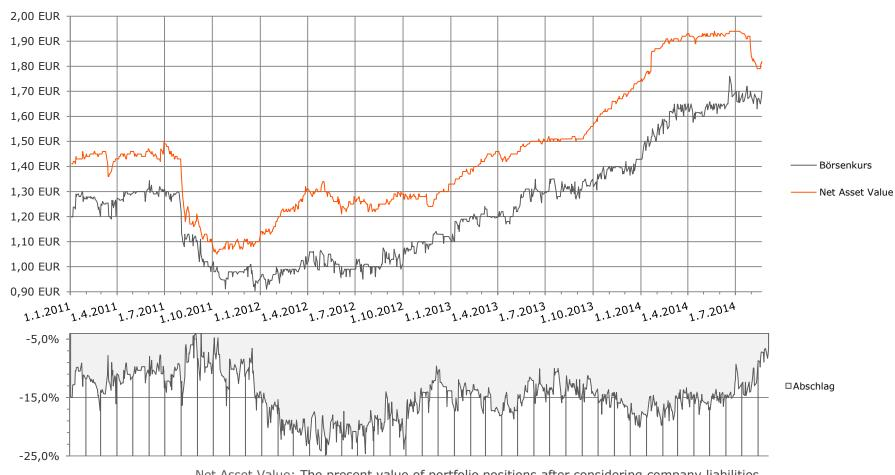
		2014	2013	2012
Market capitalisation	EUR '000	50,898	42,784	33,533
Peak/ low	EUR	1.82/ 1.40	1.49/ 1.10	1.15/ 0.89
Closing value (22/08/2014)	EUR	1.70	1.4290	1.1200
Share performance (22/08/2014)		+18.96%	+27.59%	+18.39%
NAV performance (22/08/2014)		+5.17%	+30.83%	+14.65%

Net Asset Value: The present value of portfolio positions after considering company liabilities (subsequent improvement rights and any tax incurred are not included in the portfolio valuation)



Page 26

Financials Share / NAV performance



Net Asset Value: The present value of portfolio positions after considering company liabilities (subsequent improvement rights and any tax incurred are not included in the portfolio valuation)

- 1. Executive Summary
- 2. Investments
- 3. Portfolio
- 4. Financials
- 5. Summary



Page 28

Summary Listing

Exchange: Frankfurt Stock Exchange Entry Standard

OTC Market at the Berlin, Düsseldorf and Stuttgart Exchanges, Xetra

Ticker symbol: PZS

Reuters: PZSG.DE (Xetra), PZSG.F (Frankfurt), PZSG.D (Düsseldorf), PZSG.BE

(Berlin), PZSG.SG (Stuttgart)

Bloomberg: PZS

Research: Solventis Wertpapierhandelsbank GmbH

Close Brothers Seydler Research AG

GSC Research GmbH

Designated Sponsor: Close Brothers Seydler Research AG

WKN/ ISIN: 694 280/ DE 000 694 280 8

Shareholders: Majority held by institutional investors,

>400 private shareholders



Summary Management / Supervisory Board

Management

Dr. Georg Issels Managing Director Scherzer & Co. AG since 2002

Managing Director RM Rheiner Management AG since 2008

Hans Peter Neuroth Managing Director Scherzer & Co. AG since 2013

Managing Director RM Rheiner Management AG since 2010

Dr. Stephan Göckeler

Chairman

Lawyer

Partner Flick Gocke Schaumburg Bonn, Frankfurt, Berlin and Munich

Rolf Hauschildt
Deputy Chairman

Investor

Managing Director VM Value Management GmbH

Düsseldorf

Dr. Dirk Rüttgers

Asset Manager

Managing Director Silvius Dornier Holding GmbH & Co. KG

Munich



Summary Contact / Financial Calendar

Scherzer & Co. Aktiengesellschaft Friesenstraße 50 50670 Köln Phone: +49 221 - 8 20 32 0 Telefax: +49 221 - 8 20 32 30

info@scherzer-ag.de www.scherzer-ag.de

Commercial Register: Cologne District Court

Reg.No. HRB 56235

- 12/02-13/02/2014: Small & Mid Cap Conference 2014 Close Brothers Seydler Bank
- 21/03/2014: Supervisory Board Meeting
- 19/05/2014: Annual General Meeting
- 19/05/2014: Supervisory Board Meeting
- 01/09-02/09/2014: SCC_Small Cap Conference 2014
- 26/09/2014: Supervisory Board Meeting
- 04/12/2014: Supervisory Board Meeting



Summary Disclaimer

This presentation contains statements about future developments as well as information derived from sources considered to be reliable by Scherzer & Co. AG. All statements in this presentation (including opinions, estimates, and assumptions) which are not historical facts, such as the future financial situation, the business strategy, plans and targets of the management of Scherzer & Co. AG are forward-looking statements. Such statements embody known and unknown risks, uncertainties, and other important factors which may cause the actual results to differ from the expected or assumed results. These statements take account of insights up to and including the time of preparation of the presentation and are based on numerous assumptions that may turn out to be correct or incorrect. While Scherzer AG endeavours to ensure that the information and facts supplied are exact, and that the opinions and expectations are fair and reasonable, no liability or guarantee is assumed for the completeness, correctness, reasonableness, or accuracy of any of the information and opinions contained herein. Scherzer AG reserves the right to make changes or additions to the information provided here without prior notice. Furthermore, attention is drawn to the fact that possibly the presentation may not contain all the information of Scherzer & Co. AG, or it may be reproduced incompletely or in summarised form.